

DLLA150P1298 Injector Nozzle Technical File G1Z17LA150P1298 G4Z17LA150P1298/G1Z17150P1298GB







DLLA150P1298 Injector Nozzle Technical File

Content

1. DLL	A150P12	298 Injec	LOI MOZZI	C		2007	7907	2000	7890			2000
1.1	. DLLA1	50P129	8 Injecto	r Nozzle	's Basic I	nformati	on					3
1.2	DLLA1	50P129	8 Injecto	r Nozzle	's Commo	on Writte	n Part N	umber				. 3
1.3	B. DLLA1	50P129	8 Injecto	r Nozzle'	's Applica	tion Info	rmation	for Injec	tors	2.50	20 p. 10 p.	3
1.4	DLLA1	50P1298	Injector	Nozzle's	s Specific	ations a	nd Dimer	nsions Pa	rameters	800	Situ	3
- 1 1 1 1 G	DII A1	501 12 70 50D1209	Injector	Nozzlo'	Custom	izod Son	ricon de	A 4500	1.00		100 m	3
1.0). DLLA1	501 1270 E0D1200) injector	Nozzle s	. Dooking	ilict	/100		377	227	377	
			-		_							
1.8	5. DLLAI	.50P129	s injecto	r Nozzie	s warrar	ity instru	ictions	(1	(J	(1)		5
2.1	. DLLA1	.50P129	8 Injecto	r Nozzle'	's Installa	ition Pre	cautions	Ç	::	45	نوريي	5
2.3	B. DLLA1	50P129	8 Injecto	r Nozzle	Test Mea	asureme	nt					6
2.4	. DLLA1	50P129	8 Injecto	r Nozzle'	's Installa	ition	Ö	Ö	1 <u></u>	11	ويأنَّان	6
2.5	5. DLLA1	50P129	8 Injecto	r Nozzle	Testing A	After Mai	ntenance	e			58.500	7
2.6	5. DLLA1	50P129	8 Injecto	r Nozzle	List of To	ols Used	During I	Measure	ment and	d Installa	ition	8
2.7	. DLLA1	50P129	8 Injecto	r Nozzle	Causes o	of Damag	e	<u> </u>	S. Land	95	55 <u></u>	8
2.8	B. DLLA1	50P129	8 Iniecto	r Nozzle	Technica	al Suppo	, rt Obtair	ning Met	hods	250	SP 3000	9
			-					_				
3. DBB		50P129	8 Injecto	r Nozzle	's Durchs	so Davm	ent Met	hods	O well	95 m	5 ⁵ usi	் a
- COLUMN 1				INUZZIC	3 I UI CII	isc ravii	ICITE IVICE	110us				
	. DII 11	50D120	2 Injecte	r Nozzlo	'c Main S	aloc Mar	kot	40000	600	937	750	Ω
3.2	DLLA1	50P129	8 Injecto	r Nozzle'	's Main S 's Doglar	ales Mar	ket	1577°	Born	997		99
3.3	DLLA1 DLLA1 DLLA1	50P129 50P129	8 Injecto 8 Injecto	r Nozzle' r Nozzle'	's Main S 's Declar	ales Mar ation Re	ket quireme	nts		300		9 9
3.2 3.3 3.4	DLLA1 DLLA1 DLLA1 DLLA1	50P129 50P129 50P129	8 Injecto 8 Injecto 8 Injecto	r Nozzle' r Nozzle' r Nozzle'	's Main S 's Declar 's Shippir	ales Mar ation Re ng Ways.	ket quireme	nts				9 9 9
3.3 3.4 3.5	DLLA1 DLLA1 DLLA1	.50P129 .50P129 .50P129	8 Injecto 8 Injecto 8 Injecto	r Nozzle' r Nozzle' r Nozzle'	's Declar 's Shippir 's Lead Ti	ation Reng Ways. Ime	quireme	nts	**************************************	C 355		9 9
3.3 3.4 3.5 3.6	B. DLLA1 DLLA1 DLLA1 DLLA1 DLLA1	.50P129 .50P129 .50P129 .50P129	8 Injecto 8 Injecto 8 Injecto 8 Injecto	r Nozzle' r Nozzle' r Nozzle' r Nozzle'	's Declar 's Shippir 's Lead Ti 's Logisti	ation Renning Waysimeics Time	quireme for Desti	nts nation (Out of Ch	ina's Are	eas	9 9 9
3.3 3.4 3.5 3.6	B. DLLA1 DLLA1 DLLA1 DLLA1 DLLA1	.50P129 .50P129 .50P129 .50P129	8 Injecto 8 Injecto 8 Injecto 8 Injecto	r Nozzle' r Nozzle' r Nozzle' r Nozzle'	's Declar 's Shippir 's Lead Ti 's Logisti	ation Renning Waysimeics Time	quireme for Desti	nts nation (Out of Ch	ina's Are	eas	9 9 9
3.3 3.4 3.5 3.6	B. DLLA1 DLLA1 DLLA1 DLLA1 DLLA1	.50P129 .50P129 .50P129 .50P129	8 Injecto 8 Injecto 8 Injecto 8 Injecto	r Nozzle' r Nozzle' r Nozzle' r Nozzle'	's Declar 's Shippir 's Lead Ti 's Logisti	ation Renning Waysimeics Time	quireme for Desti	nts nation (Out of Ch	ina's Are	eas	9 9 9
3.3 3.4 3.5 3.6 3.7 4. DLLA	DLLA1 DLLA1 DLLA1 DLLA1 DLLA1 DLLA1 DLLA1	50P129 50P129 50P129 50P129 50P129	8 Injecto 8 Injecto 8 Injecto 8 Injecto 8 Injecto or Nozzle	r Nozzle' r Nozzle' r Nozzle' r Nozzle' r Nozzle' e's Storag	's Declar 's Shippir 's Lead Ti 's Logisti 's Packing ge Standa	ation Reng Waysimeics Time	quireme for Desti	nts nation (Out of Ch	ina's Are	eas	9 9 9 10
3.3 3.4 3.5 3.6 3.7 4. DLLA	DLLA1 DLLA1 DLLA1 DLLA1 DLLA1 DLLA1 DLLA1	50P129 50P129 50P129 50P129 50P129	8 Injecto 8 Injecto 8 Injecto 8 Injecto 8 Injecto or Nozzle	r Nozzle' r Nozzle' r Nozzle' r Nozzle' r Nozzle' e's Storag	's Declar 's Shippir 's Lead Ti 's Logisti 's Packing ge Standa	ation Reng Waysimeics Time	quireme for Desti	nts nation (Out of Ch	ina's Are	eas	9 9 9 10
3.3 3.4 3.5 3.6 3.7 4. DLLA	DLLA1 DLLA1 DLLA1 DLLA1 DLLA1 DLLA1 DLLA1	50P129 50P129 50P129 50P129 50P129	8 Injecto 8 Injecto 8 Injecto 8 Injecto 8 Injecto or Nozzle	r Nozzle' r Nozzle' r Nozzle' r Nozzle' r Nozzle' e's Storag	's Declar 's Shippir 's Lead Ti 's Logisti 's Packing ge Standa	ation Reng Waysimeics Time	quireme for Desti	nts nation (Out of Ch	ina's Are	eas	9 9 9 10
3.3 3.4 3.5 3.7 4. DLLA 5.Comp 5.1 5.2	B. DLLA1 B. DLLA1 B. DLLA1 B. DLLA1 C. DLLA1 A150P12 any Infor Compa B. Sales-m	.50P129 .50P129 .50P129 .50P129 .50P129 98 Inject mation ny Introden's Con	8 Injecto 8 Injecto 8 Injecto 8 Injecto or Nozzle duction	r Nozzle' r Nozzle' r Nozzle' r Nozzle' r Nozzle' e's Storag	's Declar 's Shippir 's Lead Ti 's Logisti 's Packing ge Standa	ation Reng Waysimeics Time	quireme for Desti	nts nation (Out of Ch	ina's Are	eas	9 9 9 10
3.3 3.4 3.5 3.7 4. DLLA 5.Comp 5.1 5.2	DLLA1 DLLA1 DLLA1 DLLA1 DLLA1 DLLA1 DLLA1	.50P129 .50P129 .50P129 .50P129 .50P129 98 Inject mation ny Introden's Con	8 Injecto 8 Injecto 8 Injecto 8 Injecto or Nozzle duction	r Nozzle' r Nozzle' r Nozzle' r Nozzle' r Nozzle' e's Storag	's Declar 's Shippir 's Lead Ti 's Logisti 's Packing ge Standa	ation Reng Waysimeics Time	quireme for Desti	nts nation (Out of Ch	ina's Are	eas	9 9 9 10
3.3 3.4 3.5 3.6 3.7 4. DLLA 5.Comp 5.1 5.2 6. Copy	3. DLLA1 4. DLLA1 5. DLLA1 6. DLLA1 7. DLLA1 1.150P12 any Infor 6. Compa 6. Sales-m	50P129 50P129 50P129 50P129 50P129 98 Inject mation ny Introder's Contement	8 Injecto 8 Injecto 8 Injecto 8 Injecto 8 Injecto or Nozzle	r Nozzle' r Nozzle' r Nozzle' r Nozzle' r Nozzle' e's Storag 	's Declar. 's Shippir 's Lead Ti 's Logisti 's Packing ge Stand	ation Rendered Ways.	quireme for Desti	nation (Out of Ch	ina's Are	eas	9 9 10 12 12 12
3.3 3.4 3.5 3.7 4. DLLA 5.Comp 5.1 5.2 6. Copy	3. DLLA1 4. DLLA1 5. DLLA1 6. DLLA1 7. DLLA1 1.150P12 any Infor 6. Compa 6. Sales-m	50P129 50P129 50P129 50P129 50P129 98 Inject mation ny Introder's Contement	8 Injecto 8 Injecto 8 Injecto 8 Injecto 8 Injecto or Nozzle	r Nozzle' r Nozzle' r Nozzle' r Nozzle' r Nozzle' e's Storag 	's Declar. 's Shippir 's Lead Ti 's Logisti 's Packing ge Stand	ation Rendered Ways.	quireme for Desti	nation (Out of Ch	ina's Are	eas	9 9 10 12 12 12
3.3 3.4 3.5 3.7 4. DLLA 5.Comp 5.1 5.2 6. Copy	3. DLLA1 4. DLLA1 5. DLLA1 6. DLLA1 7. DLLA1 1.150P12 any Infor 6. Compa 6. Sales-m	50P129 50P129 50P129 50P129 50P129 98 Inject mation ny Introder's Contement	8 Injecto 8 Injecto 8 Injecto 8 Injecto 8 Injecto or Nozzle	r Nozzle' r Nozzle' r Nozzle' r Nozzle' r Nozzle' e's Storag 	's Declar. 's Shippir 's Lead Ti 's Logisti 's Packing ge Stand	ation Rendered Ways.	quireme for Desti	nation (Out of Ch	ina's Are	eas	9 9 10 12 12 12
3.3 3.4 3.5 3.7 4. DLLA 5.Comp 5.1 5.2 6. Copy	3. DLLA1 4. DLLA1 5. DLLA1 6. DLLA1 7. DLLA1 7. DLLA1 7. DLLA1 8. Sales-m 9. right Sta	.50P129 .50P129 .50P129 .50P129 .50P129 98 Inject mation ny Introducen's Contement	8 Injecto 8 Injecto 8 Injecto 8 Injecto 8 Injecto or Nozzle	r Nozzle' r Nozzle' r Nozzle' r Nozzle' r Nozzle' e's Storag rmation.	's Declar 's Shippir 's Lead Ti 's Logisti 's Packing ge Stand	ation Reing Waysimeics Time	quireme for Desti	nation C	Out of Ch	ina's Are	eas	9 9 10 12 12 12
3.3 3.4 3.5 3.7 4. DLLA 5.Comp 5.1 5.2 6. Copy	3. DLLA1 4. DLLA1 5. DLLA1 6. DLLA1 7. DLLA1 7. DLLA1 7. DLLA1 8. Sales-m 9. right Sta	.50P129 .50P129 .50P129 .50P129 .50P129 98 Inject mation ny Introducen's Contement	8 Injecto 8 Injecto 8 Injecto 8 Injecto 8 Injecto or Nozzle	r Nozzle' r Nozzle' r Nozzle' r Nozzle' r Nozzle' e's Storag rmation.	's Declar 's Shippir 's Lead Ti 's Logisti 's Packing ge Stand	ation Reing Waysimeics Time	quireme for Desti	nation C	Out of Ch	ina's Are	eas	9 9 10 12 12 12
3.3 3.4 3.5 3.7 4. DLLA 5.Comp 5.1 5.2 6. Copy	3. DLLA1 4. DLLA1 5. DLLA1 6. DLLA1 7. DLLA1 7. DLLA1 7. DLLA1 8. Sales-m 9. right Sta	.50P129 .50P129 .50P129 .50P129 .50P129 98 Inject mation ny Introducen's Contement	8 Injecto 8 Injecto 8 Injecto 8 Injecto 8 Injecto or Nozzle	r Nozzle' r Nozzle' r Nozzle' r Nozzle' r Nozzle' e's Storag rmation.	's Declar 's Shippir 's Lead Ti 's Logisti 's Packing ge Stand	ation Reing Waysimeics Time	quireme for Desti	nation C	Out of Ch	ina's Are	eas	9 9 10 12 12 12
3.3 3.4 3.5 3.7 4. DLLA 5.Comp 5.1 5.2 6. Copy	3. DLLA1 3. DLLA1 5. DLLA1 6. DLLA1 7. DLLA1 7. DLLA1 A150P12 any Infor 6. Compa 6. Sales-m 6 right Sta	.50P129 .50P129 .50P129 .50P129 .50P129 98 Inject mation ny Introduen's Contement	8 Injecto 8 Injecto 8 Injecto 8 Injecto 8 Injecto or Nozzle	r Nozzle' r Nozzle' r Nozzle' r Nozzle' r Nozzle' e's Storag rmation.	's Declar. 's Shippir 's Lead Ti 's Logisti 's Packing ge Stand:	ation Reing Ways.imeics Time	quireme for Desti	nation (Out of Ch	ina's Are	eas	9 9 10 12 12 13
3.3 3.4 3.5 3.7 4. DLLA 5.Comp 5.1 5.2 6. Copy	3. DLLA1 3. DLLA1 5. DLLA1 6. DLLA1 7. DLLA1 7. DLLA1 A150P12 any Infor 6. Compa 6. Sales-m 6 right Sta	.50P129 .50P129 .50P129 .50P129 .50P129 98 Inject mation ny Introduen's Contement	8 Injecto 8 Injecto 8 Injecto 8 Injecto 8 Injecto or Nozzle	r Nozzle' r Nozzle' r Nozzle' r Nozzle' r Nozzle' e's Storag rmation.	's Declar. 's Shippir 's Lead Ti 's Logisti 's Packing ge Stand:	ation Reing Ways.imeics Time	quireme for Desti	nation (Out of Ch	ina's Are	eas	9 9 10 12 12 13
3.3 3.4 3.5 3.7 4. DLLA 5.Comp 5.1 5.2 6. Copy	3. DLLA1 3. DLLA1 5. DLLA1 6. DLLA1 7. DLLA1 7. DLLA1 A150P12 any Infor 6. Compa 6. Sales-m 6 right Sta	.50P129 .50P129 .50P129 .50P129 .50P129 98 Inject mation ny Introduen's Contement	8 Injecto 8 Injecto 8 Injecto 8 Injecto 8 Injecto or Nozzle	r Nozzle' r Nozzle' r Nozzle' r Nozzle' r Nozzle' e's Storag rmation.	's Declar. 's Shippir 's Lead Ti 's Logisti 's Packing ge Stand:	ation Reing Ways.imeics Time	quireme for Desti	nation (Out of Ch	ina's Are	eas	9 9 10 12 12 13
3.3 3.4 3.5 3.7 4. DLLA 5.Comp 5.1 5.2 6. Copy	3. DLLA1 4. DLLA1 5. DLLA1 6. DLLA1 7. DLLA1 A150P12 any Infor Compa 8. Sales-m	.50P129 .50P129 .50P129 .50P129 .50P129 98 Inject mation ny Introduen's Contement	8 Injecto 8 Injecto 8 Injecto 8 Injecto 8 Injecto or Nozzle	r Nozzle' r Nozzle' r Nozzle' r Nozzle' r Nozzle' e's Storag	's Declar 's Shippir 's Lead Ti 's Logisti 's Packing ge Stand	ation Reing Waysime	quireme for Desti	nation (Out of Ch	ina's Are	eas	9 9 10 12 12 13
3.3 3.4 3.5 3.7 4. DLLA 5.Comp 5.1 5.2 6. Copy	3. DLLA1 4. DLLA1 5. DLLA1 6. DLLA1 7. DLLA1 A150P12 any Infor Compa 8. Sales-m	.50P129 .50P129 .50P129 .50P129 .50P129 98 Inject mation ny Introduen's Contement	8 Injecto 8 Injecto 8 Injecto 8 Injecto 8 Injecto or Nozzle	r Nozzle' r Nozzle' r Nozzle' r Nozzle' r Nozzle' e's Storag	's Declar 's Shippir 's Lead Ti 's Logisti 's Packing ge Stand	ation Reing Waysime	quireme for Desti	nation (Out of Ch	ina's Are	eas	9 9 10 12 12 13
3.3 3.4 3.5 3.7 4. DLLA 5.Comp 5.1 5.2 6. Copy	3. DLLA1 4. DLLA1 5. DLLA1 6. DLLA1 7. DLLA1 A150P12 any Infor Compa 8. Sales-m	.50P129 .50P129 .50P129 .50P129 .50P129 98 Inject mation ny Introduen's Contement	8 Injecto 8 Injecto 8 Injecto 8 Injecto 8 Injecto or Nozzle	r Nozzle' r Nozzle' r Nozzle' r Nozzle' r Nozzle' e's Storag	's Declar 's Shippir 's Lead Ti 's Logisti 's Packing ge Stand	ation Reing Waysime	quireme for Desti	nation (Out of Ch	ina's Are	eas	9 9 10 12 12 13
3.3 3.4 3.5 3.7 4. DLLA 5.Comp 5.1 5.2 6. Copy	3. DLLA1 4. DLLA1 5. DLLA1 6. DLLA1 7. DLLA1 A150P12 any Infor Compa 8. Sales-m	.50P129 .50P129 .50P129 .50P129 .50P129 98 Inject mation ny Introduen's Contement	8 Injecto 8 Injecto 8 Injecto 8 Injecto 8 Injecto or Nozzle	r Nozzle' r Nozzle' r Nozzle' r Nozzle' r Nozzle' e's Storag	's Declar 's Shippir 's Lead Ti 's Logisti 's Packing ge Stand	ation Reing Waysime	quireme for Desti	nation (Out of Ch	ina's Are	eas	9 9 10 12 12 13
3.3 3.4 3.5 3.7 4. DLLA 5.Comp 5.1 5.2 6. Copy	8. DLLA1 9. DLLA1 9. DLLA1 9. DLLA1 9. DLLA1 9. TSOP12 9. Sales-m 9. Sales-m 9. Sales-m	.50P129 .50P129 .50P129 .50P129 .98 Inject mation ny Introduen's Contement	8 Injecto 8 Injecto 8 Injecto 8 Injecto 8 Injecto or Nozzle	r Nozzle' r Nozzle' r Nozzle' r Nozzle' r Nozzle' e's Storag	's Declar 's Shippir 's Lead Ti 's Logisti 's Packing ge Stand	ation Reing Waysime	quireme for Desti	nation (Out of Ch	ina's Are	eas	9 9 10 12 12 13

Mob/Whatsapp: +86 13410541523 Tel: +8675523215133 Email: ruby@shumatt.com Website: www.shumatt.com



DLLA150P1298 Injector Nozzle Technical File

1. DLLA150P1298 Injector Nozzle Introduction

1.1. DLLA150P1298 Injector Nozzle's Basic Information

Title	Common Rail Injector Nozzle DLLA150P1298 China made new	Brand
SKU1	G4Z17LA150P1298/G1Z17150P1298GB	Liwei
SKU2	G1Z17LA150P1298	Liwei

1.2. DLLA150P1298 Injector Nozzle's Common Written Part Number

Injector Nozzle Order Number	Injector Nozzle Engraved Number
0433171813	DLLA150P1298

1.3. DLLA150P1298 Injector Nozzle's Application Information for Injectors

(1) DLLA150P1298 Injector Nozzle's Application for Injectors Part Number

Injector Part Number	Series	System Pressure	Re-manufactured Part Number	System Pressure
0 445 120 025	CRIN1-14/16	1600	0 986 435 625	24. Ago, Ago,

(2) DLLA150P1298 Injector Nozzle's Car Model Matching Information

Injector Part Number	Car Model	OE Nu	ımber	OE Nu	ımber	OE Nu	mber	OE Number
0 445 120 025	FORD	2C246 AA	9F593	2C469 AA	F5936	2C469 AA	F593	

(3) DLLA150P1298 Injector Nozzle Part Number Common Writing

0433171813 , DLLA150P1298 , 0 433 171 813 , DLLA 150 P 1298 , 0433 171 813 , DLLA150 P 1298 , 0433171 813, DLLA150P 1298, 0 433 171813, DLLA150 P1298, 0 433171813, DLLA 150P1298, 0 433171 813, DLLA 150P 1298

1.4. DLLA150P1298 Injector Nozzle's Specifications and Dimensions Parameters

Injector Nozzle Size: 6 cm*1.5cm *1.5 cm

Injector Nozzle Barrel Dimensions: 7 cm *2 cm *2 cm

Single Injector Nozzle Weight: 0.03kg

Injector Nozzle 10 PCS Per Box: 10 cm *8 cm *4cm Injector Nozzle Weight 10 PCS Per Box: 0.3kg

Injector Nozzle Quality: China Made New Injector Nozzle

Injector Nozzle MOQ: 10 PCS

1.5. DLLA150P1298 Injector Nozzle Quality Control

(1) Injector Nozzle Testing

All parts of the injector nozzle are subjected to precision testing, high temperature testing, low temperature testing, withstand pressure testing, leakage testing, durability testing, and various working conditions testing.

(2) Injector Nozzle Inspection

The factory inspection of the injector nozzle is undergone full inspection, random inspection, and batch inspection three inspections. Different brands of test benches are used to test the same injector nozzle for a

Mob/Whatsapp: +86 13410541523 Tel: +8675523215133

Email: ruby@shumatt.com Website: www.shumatt.com

Shenzhen Shumatt Technology Co., Ltd

total of no less than three times for factory inspection, and the fuel injector installation testing environment are progressed in dust-free workshop.

(3) Injector Nozzle Installation
When matching the value When matching the valve cap and valve steam, Shumatt strictly complies with the standard of valve cap and valve stem clearance technical indicators to ensure that each valve assembly meets the factory standards 50 Spice and use standards.

1.6. DLLA150P1298 Injector Nozzle's Customized Service

(1) Injector Nozzle's Customized Service: Meet the customized needs of OEM manufacturers for shell lettering (logo, nozzle part number, date and series number), nozzle without lettering, nozzle tube, nozzle box customized etc.

custofffized etc.	0.000			- Page 18-	4.00	100	10 mm	40		0
180m Page	7.00	1000	alleger and the	7.400	1000	1.00		745	1400	. 60
St St	DLLA19 ACC	, T , T , T	Mark.			Mr. State of	9 1 9			84,
str srr	577 5	r si	all the same	STEET	STEET .	37,500	Street.	S2500	Signary.	400
Injector Nozzl	e Shell Lett	ering	Injector N	ozzle With	out letter	ring	Inje	ector Nozz	le Tube	
Content	Customized	- 100 T	Steen Piller	Customize	edii	-03	i	Customi	zed	9
37000	共轨喷油嘴	200	St. St.	31/20	34 Day	21/1000	37500	38	\$1 ¹	\$1 ⁰
Commo 会計 ^{分別} 安島科師	in Rail Injector Nozzle 政権方義。 哲学天下 全 大平計権取	WHILL PH	White Plane	STOPPET.	SHLIDNITT		sidenti		SPECIFIC	est _{er}
and the same	98 ^{0,000}	e Part	JOHN STREET	C. SANDER	THE STATES	and the second	T. SPECTORS	i garit	J. 1955	5 50 ⁽⁶⁾
Injector Nozzl	e Packaging	g Box T		/				/	-	
Custo	omized	5	and the	d / _d	-3	- 1	5	5 /		<

(2) Injector Nozzle's Customized Service Quantity Requirements:

The purchased of Customized injector nozzle's shell lettering or without lettering are no less than 100 pieces. The purchased of Customized injector nozzle tubes are no less than 2000-3000 pieces.

The purchased of customized injector nozzle boxes are no less than 1000 pieces.

Customized products involve the need of specify logo, the OEM manufacturer needs to provide trademark authorization and the sample of logo image file.

▲ Once the customized injector nozzle is sold, it can't be returned or exchanged if there is no quality problems.

1.7. DLLA150P1298 Injector Nozzle's Packing List

(1) Injector Nozzle's Spare Parts List

No.	10 10 10 10 10 10 10 10 10 10 10 10 10 1	2 30 m	3
Image		si ^t	共轨喷油嘴 Common Rail Injector Nozzle **********************************
834 ₇₇₅₅ , 834	10. 31gm. 31gm. 31gm.	919	N 8 918
Name	Injector Nozzle Assy	Nozzle Tube	Injector Nozzle Box
Description	Injector Nozzle Part Number DLLA150P1298	Prevent Nozzle Rusting and Damaging from Collision	10 PCS/Box

A Minors are prohibited to use fuel injector nozzle assembly, nozzle packing box to avoid injury. Injector nozzle box is recyclable and can be reused.

Mob/Whatsapp: +86 13410541523 Tel: +8675523215133

Email: ruby@shumatt.com Website: www.shumatt.com



Injector nozzle barrels is non-degradable material, please dispose of it properly after use.

1.8. DLLA150P1298 Injector Nozzle's Warranty Instructions

(1) . Injector Nozzle's Warranty Conditions and Instructions

It is necessary to provide pictures, videos, or test reports detected by the injector nozzle inspection equipment when the injector nozzle is abnormal during use as evidence to feed back to the salesman.

Abnormal conditions are properly explained such as: 1. Smoke, 2. Engine shake, 3. Difficulty starting the engine, 4. Engine noise, 5. oil leakage etc.

(2) . Injector Nozzle Warranty Coverage

Within 15 days after customer receives the DLLA150P1298 injector nozzle if there is a performance failure and the product has no appearance damage, customer can choose to replace it or repair it;

If the DLLA150P1298 injector nozzle has performance problems during the warranty period (6-12 months), and it is confirmed that it is product's problems after testing, you can contact our salesmen to replace the same model or a reworked product with the same performance for free;

If the injector house has obvious scratches, it can only be repaired and it will be returned as it is if the product is confirmed to be fault-free.

(3) Injector Nozzle Out of Warranty Coverage

The warranty period has expired.

Injector nozzle failure caused by high temperature, high pressure, humidity, rain and snow, saline-alkali 6080Th N 100 PT 1 land, earthquake, and used in abnormal environment.

Injector nozzle damage caused by man-made reasons (throwing, strong magnetic field magnetization, set fire).

Injector nozzle failure or injector damage caused by non-injector design, technology, manufacturing, quality, and other issues.

Injector nozzle failure due to system pressure exceeding system approved pressure.

Injector nozzle failure caused by system voltage exceeding approved voltage.

Injector nozzle failure caused by impurities (water, lead, aluminum powder, iron powder, sulfide) in the system fuel exceeding the standard requirements.

Injector nozzle failure caused by not installing according to the tightening torque specified in the vehicle engine maintenance manual (the tightening torque is too large or too small).

Injector nozzle failure caused by not following the installation angle specified in the injector maintenance and the state of the state of the

Injector nozzle failure caused by not following the cleaning requirements specified in the injector maintenance manual.

Injector nozzle failure caused by failure to replace consumable parts as specified in the injector maintenance manual.

1.9. DLLA150P1298 Injector Nozzle's Manufacturer

Injector nozzle's manufacturer: Shenzhen Shumatt Technology Co., Ltd

2. DLLA150P1298 Injector Nozzle's Technical Support

2.1. DLLA150P1298 Injector Nozzle's Installation Precautions

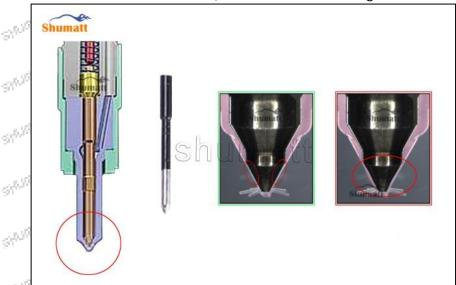
- Clean the injector nozzle in an ultrasonic cleaner for 3-5 minutes before installation, so as to make the stains, dust, rust-proof oil oxides, paraffin base, naphthenic base, intermediate base, salt, lead naphthenate, zinc naphthenate, sodium petroleum sulfonate, barium petroleum sulfonate, calcium petroleum sulfonate, tallous diamino trialacte. petroleum sulfonate, tallow diamine trioleate, rosinamine on the surface of the injector nozzle fall
- (2) Use compressed air to clean the cleaning fluid attached to the surface of the injector nozzle after cleaning, and clean it up to the standard of use.

Mob/Whatsapp: +86 13410541523 Tel: +8675523215133

Email: ruby@shumatt.com Website: www.shumatt.com

2.2. DLLA150P1298 Injector Nozzle Inspection.

(1) Check whether there is deformation, cracking, thread damage, quenching, leakage and rust in the guide sleeve, spring, gasket and tight cap of the nozzle. The tight cap of the nozzle must be replaced after being disassembled for more than 5 times, as shown in the following.



- (2) Replace the tight cap of the nozzle and the copper gasket of the injector nozzle
- (3) Check whether the gap between the nozzle needle and the nozzle shell is within the standard range and whether it reaches the standard for use

All parts should be examined for wear under a microscope at least 20 times larger

Nozzle tight cap deformation, cracking, thread damage, quenching, leakage, will lead to black smoke vehicle cap, fuel injector damage.

Injector opening pressure greater than or less than the specified range may cause injector damage.

A Failure to replace wearing parts in time during maintenance may lead to fuel injector damage.

2.3. DLLA150P1298 Injector Nozzle Test Measurement

(1) Nozzle opening pressure test

Test whether the opening pressure range of the nozzle is within the range specified in the injector maintenance manual (to be verified), if not within the normal range, adjust the nozzle spring to adjust the gasket

If the value is greater than normal, reduce the oil nozzle spring adjusting gasket; if the value is less than normal, increase the oil nozzle spring adjusting gasket.

(2) Stroke Measurement of Nozzle Needle Valve

Use a measuring tool to measure whether the stroke of the nozzle needle valve is within the range (<mark>15-45). 45um</mark>) specified in the injector maintenance manual. If not, adjust the stroke of the nozzle to adjust the gasket.



If the value is greater than normal, thicken the gasket for oil-nozzle needle valve lift adjustment; if the value is less than normal, reduce the gasket for oil-nozzle needle valve lift adjustment

2.4. DLLA150P1298 Injector Nozzle's Installation

Mob/Whatsapp: +86 13410541523 Tel: +8675523215133

Email: ruby@shumatt.com Website: www.shumatt.com



(1) Tightening torque of injector nozzle

The torque lever and tightening moment specified in the injector maintenance manual must be installed when the injector nozzle is installed. (50Nm)



 $oldsymbol{\mathbb{A}}$ The tightening torque of the nozzle cap must be installed in accordance with the tightening specified in the injector maintenance manual

2.5. DLLA150P1298 Injector Nozzle Testing After Maintenance

(1) After installation, it needs to be tested on the test bench.



The correct injector type should be selected for testing

(2) . The test results need to be ensured that the following items are within the standard data range of the test stand.

LEAK TEST: Test whether sealing test is up to standard or not

In this step, no injector collector should be installed at the nozzle during the test so as to observe whether the nozzle is dripping oil, meanwhile observe that all joints are no oil leaking.

The static oil return of the test should not exceed 8mm2/H, otherwise, you need to check whether the high-pressure sealing ring, valve assembly, and stroke parameters of the injector are within the standard range.

VL: Test whether full load oil (main injection, high speed) is up to standard or not

This step needs to be combined with vehicle driving conditions, such as power, fuel consumption and smoke as well as the maintenance of the engine, if there is situation of insufficient power, fuel consumption is high, thick black smoke and irregularly maintenance of the engine, the engine needs to be maintained according to the maintenance handbook at very first time.

Each of injector part needs to be adjusted and checked if there is any damage according to above situations to ensure the injector is normal. After make sure the injector works normal, you need to reduce the armature stroke if too much oil injection, and increase the armature stroke if too little oil injection. 🗇

The error of each injector should be controlled in 6mm3/HH when adjusting.

TL\EM: Test whether the torque point, emission point, exhaust limit, fuel supply reach standard or not Through this test, it is detected that when the oil injection is too little, the engine's acceleration is slow, vice versa, when the oil injection is too much, the engine's acceleration will produce black smoke and the engine excessive exhaust emissions.

Injector nozzle spring force gasket, armature stroke, lift gasket and solenoid valve spring force gasket determine whether exhaust restriction and injector fuel supply reach standard

LL: Test if the idle fuel supply reaches the standard

- in This test detects oil injection is too much will cause engine idle smoke, otherwise if the oil injection too

Mob/Whatsapp: +86 13410541523 Tel: +8675523215133 Website: www.shumatt.com

Email: ruby@shumatt.com



ittle will cause engine idling easy to stall, or difficult to start.

The uneven of oil injection causes the unstable rotation speed of engine , making noise, and increase the engine swing in the acceleration process.

Each injector error should be controlled within 2mm3/HH when adjusting. Idle speed fuel supply quantity mainly by adjusting the nozzle spring force gasket.

VE: Test whether the pre-injection meets the standard

This test detects when oil injection is too much will cause cylinder knocking while the engine is working and the exhaust emissions is not up to standard (smoke).

While when oil injection is too little will cause big noise while the engine is working, the engine is difficult to start, the engine weak acceleration, slow response of injector.

Each injector error should be controlled within 0.5mm3/HH when adjusting

2.6. DLLA150P1298 Injector Nozzle List of Tools Used During Measurement and Installation

Image St	shungt if splitting if		shumatt
SKU	CRT084	CRT220	CRT079
Description	Torque wrench: 19-110nm 1/2 It is used to control tightening force and angle during installation	Fuel injector stroke measuring tool: is used to measure buffer stroke of fuel injector, armature stroke and remaining air gap	Micrometer: is used to measure gasket thickness
Image			
SKU		CRT281	
Description	Ultrasonic cleaning machine: is used for cleaning fuel injector and parts	Common rail injector test bench: check the injector working condition	

2.7. DLLA150P1298 Injector Nozzle Causes of Damage

- (1) Fuel injector nozzle failure caused by impurities (water, lead, aluminum powder, iron powder, sulfide) in fuel exceeding standard requirements.
- (2) The nozzle is normally worn due to long time working under high temperature
- (3) Nozzle needle wear leads to oil hole blockage, insufficient fuel injection injector cannot work properly.

A Nozzle needle wear leads to oil hole blockage, insufficient fuel injection injector can't work properly.

The wear of the nozzle leads to the increase of fuel quantity, resulting in black smoke of the vehicle, and the fuel injector can't work properly when it is serious.

 $oldsymbol{lambda}$ If the nozzle needle can't move smoothly stuck may cause serious damage to the injector nozzle

 $oldsymbol{\Lambda}$ The rusting of the nozzle spring leads to spring fracture and black smoke from the vehicle.

The opening pressure of the nozzle decreases, and the oil quantity of the injector increases, leading to black smoke of the vehicle, and the injector can't work properly when it is serious.

⚠ Oil-nozzle needle valve lift adjustment gasket wear oil-nozzle needle valve stroke becomes larger, the fuel injector oil quantity becomes larger, resulting in black smoke of vehicles, resulting in the fuel injector can't work properly when serious.

Mob/Whatsapp: +86 13410541523 Tel: +8675523215133

Email: <u>ruby@shumatt.com</u> Website: <u>www.shumatt.com</u>

▲The cracking of the nozzle cap is caused by high intensity work under high temperature.

2.8. DLLA150P1298 Injector Nozzle Technical Support Obtaining Methods

- (1) Injector Nozzle Technical File, visit http://shumatt.com to get the technical file
- (2) Injector Technical Videos

Facebook: Visit https://www.facebook.com/hison.li constantly follow can get more information.

YouTube: Visit https://www.youtube.com/channel/UCByvYBx7VjV mAfxh Hu-aw to get the technical videos, and can learn more information if you follow.

Shumatt: Visit http://shumatt.com to get the technical videos.

(3) Injector Nozzle Information Query Software

TruckBook Parts EPC APP, Android/Apple App Store download and install, visit http://shumatt.com to get the download and installation tutorial

(4) Search The injector nozzle test data through TruckBook Parts EPC APP.

3. DLLA150P1298 Injector Nozzle's Purchase and Delivery.

3.1. DLLA150P1298 Injector Nozzle's Purchase Payment Methods

Payment Methods: T/T, PayPal, Alipay, WeChat

Please contact our salesmen for specific payment information.

3.2. DLLA150P1298 Injector Nozzle's Main Sales Market.

Injector Nozzle's main sales markets: Asia, Europe, North America, South America, Africa etc.

and the state of t

3.3. DLLA150P1298 Injector Nozzle's Declaration Requirements

Shumatt can assist customers to provide the following documents for import customs clearance: contract, invoice, packing list, bill of lading, insurance policy, certificate of origin, etc.

3.4. DLLA150P1298 Injector Nozzle's Shipping Ways

Destination in China areas: SF Express, Debon Express, the corresponding logistics company can be provided according to customer requirements in special cases.

Destinations out of China's areas: DHL, UPS, FedEx, TNT air, ocean or other shipping methods required by customers.

3.5. DLLA150P1298 Injector Nozzle's Lead Time

Lead time: Send out within 3-7 working days after receiving payment (Except for special products and special cases).

3.6. DLLA150P1298 Injector Nozzle's Logistics Time for Destination Out of China's Areas

DHL Logistics Time:

Country or Region of Departure	Hong Kong, China	Other Countries or Regions of Asia	Australia and New Zealand	Europe	America	Other Countries
China's Mainland	7 Days	7 Days	8 Days	8 Days	8-12 Days	7-10 Days

UPS Logistics Time: Country or Region of Departure: China's Mainland

Country of Destination	Estimated Arrival Time	Country of Destination	Estimated Arrival Time	Country of Destination	Estimated Arrival Time
Japan	3 Days	ÜK	5-7 Days	Egypt	5-7 Days
Turkey	5-7 Days	Singapore	3 Days	Switzerland	5-7 Days
Bahrain	5-7 Days	Latvia	7-10 Days	New Zealand	7-10 Days

Email: ruby@shumatt.com Website: www.shumatt.com

Shenzhen Shumatt Technology Co., Ltd

				, , , , , , , , , , , , , , , , , , ,	
Sri Lanka	5-7 Days	Thailand	3 Days	Austria	5-7 Days
Romania	5-7 Days	Vietnam	3-5 Days	Estonia	5-7 Days
Malaysia	3-5 Days	Israel	5-7 Days	Mexico	7-10 Days
France	5-7 Days	America	5-7 Days	United Arab Emirates	5-7 Days
Staly Italy	5-7 Days	Netherlands	5-7 Days	Bengal	7-10 Days
Lebanon	5-7 Days	Philippine	3-5 Days	Greece	7-10 Days
South Korea	3 Days	Spain	5-7 Days	Myanmar	5-7 Days
Canada	5-7 Days	Germany	5-7 Days	Saudi Arabia	7-10 Days
Portugal	5-7 Days	Australia	5-7 Days	South Africa	7-10 Days
Denmark	5-7 Days	Belgium	5-7 Days	Ukraine	7-10 Days
India	7-10 Days	Qatar	7-10 Days	Poland	5-7 Days
Indonesia	3-5 Days	Morocco	7-10 Days	Pakistan	7-10 Days
Kuwait	7-10 Days	Thin Thin This	Time Million	a Mar Mar	Mary May

The logistics time is for reference only, subjects are according to the actual arrival.

3.7. DLLA150P1298 Injector Nozzle's Packing

Domestic express packaging: Usually wrapped in waterproof scotch tape, such as picture No.2.

International express packaging: Wrapped with waterproof yellow tape After wrapping the black protective film, such as picture No. 3. 300

Pallet Shipping: Use fumigation free and recycling trays that meet export requirements, and use white wrapping protective film to wrap and bind with cable ties for the outside, such as picture No. 4, Also, the products can be packaged according to customers' requirements.


The packing tray is made of plastic and can be recycled.

Transparent tape, yellow tape, black wrapping protective film, white wrapping protective film are non-degradable materials, please dispose of them properly.

Minors are prohibited from using transparent tape, yellow tape, black wrapping protective film, and white wrapping protective film to avoid personal injury.



Pic No.2 Domestic express packaging: Wrapped by Transparent tape



Pic No.3 International express packaging: Wrapped with yellow tape after wrapping black protective film

Mob/Whatsapp: +86 13410541523 Tel: +8675523215133 Email: ruby@shumatt.com

© 2022 Shenzhen Shumatt Technology Co., Ltd

Website: www.shumatt.com

 $S_{ij}^{(j)}$

SIG

SHIP?

SHAN

\$1^{0,50}



Pic No.4

Pallet Shipping: Use pallet that meet export requirements, and use white wrapping protective film to wrap and bind with cable ties

4. DLLA150P1298 Injector Nozzle's Storage Standard

(1) Choose a suitable storage place

The warehouse and cargo yard where the injector nozzles are stored should be kept clean and dry, and away from the factory buildings that generate harmful gases and dust; do not mix with acid, alkali, salt and other substances; the storage place should have a good drainage system; the cargo yard should be flattened with gravel or furnace ash etc. to enhance the water permeability of the surface layer to keep the reservoir area dry.

(2) Strict requirements of warehousing

Strict inspections should be carried out when the injector nozzles are put into storage, the surface cleaning work should be done well to remove water traces, oil stains, ash and other dirt, remove the rust and do anti-rust treatment in time. Packaged nozzles must be protected from damage.

(3) Keep the warehouse dry and preventing moisture

The relative humidity is usually below 70% for the injector nozzles placed in the room, and the corrosion of the injector nozzles is significantly reduced.

Injector nozzles must be stored in the warehouse, and they are forbidden to store in the same warehouse with commodities with high water content.

(4) Stack Properly

After the injector nozzle is exposed to rain, the corrosion rate will increase significantly. The purpose of sealing is to isolate the injector from rainwater and humid air, so the warehouse window should be checked in time to avoid rainwater entering the warehouse

If the injector nozzle package is damaged, it should be repaired or replaced; when the package is damp, the packaging material should be dried; if the original anti-corrosion and oil applied at the factory is found to be damaged or dried up, it should be cleaned and re-applied oil in time.

A It is forbidden to leave the injector nozzle exposed in the air for a long time.

A It is forbidden to store acid, alkali, salt and other substances together with the injector nozzle.

The unpacked diesel injector nozzle must be rust-proof during secondary storage.

Mob/Whatsapp: +86 13410541523 Tel: +8675523215133

Email: ruby@shumatt.com Website: www.shumatt.com

5. Company Information



5.1. Company Introduction

Chinese Name: 深圳市舒马特科技有限公司

English Name: Shenzhen Shumatt Technology Co., Ltd

Mob Phone/WeChat: +86-13410541523

HK Telephone: +852-67653519 Telephone: +86-755-23215133 Email: ruby@shumatt.com Website: www.shumatt.net

Shenzhen Office: 11-12, Floor 14, Building 13, Qinchengda Building, Exit A, Honglang North Subway Station,

Bao'an District, Shenzhen, China's Mainland

Shenzhen Office: Room 428-430, Building B, Huafeng Zhigu Technology Industrial Park, Exit B, Fuyong Metro

Station, Bao'an District, Shenzhen, China's Mainland

Hong Kong Office: Jianfa Street Industrial Zone, Tuen Mun, New Territories, Hong Kong, China

After-sales Service Address: Please contact our salesmen to obtain and provide the corresponding product maintenance reasons (Reference: 1.8. DLLA150P1298 Injector Warranty Instructions)

5.2. Sales-men's Contact Information

No.	Name	WeChat/ WhatsApp	Email	Facebook	YouTube
1	Ruby	+86-13410541523	ruby@shumatt.com	Hison Li	Hison Li
2	lvy	+86-18025309821	sales@shumatt.com	Ivy Shumatt	Shumatt IVY
3	Rebecca	+86-18025349821	sales01@shumatt.com	Rebecca SHUMATT	SHUMATT Rebecca
4 00	Janny	+86-18028749821	sales02@shumatt.com	Janny shumatt	Janny Shumatt
5	Sam	+86-13316859821	Sales8@shumatt.com	Shumatt Sam	Sam Shumatt
6	Natalie	+86- 18938945856	sales15@shumatt.com	Shumatt Natalie	Lin Natalie
7	Ada	+86-1342286353	sales5@shumatt.com	Shumatt Ada	Ada Shumatt
8	Hison Li	+86-18318811871	web@shumatt.com	Hison Li	Hison Li
9	Mecca	+86-18938948618	sales11@shumatt.com	Shumatt Mecca	Shumatt Mecca
10	Eric	+86 18319033618	sales3@shumatt.com		
11 00000	Wayne (Joaquín en español)	+86-13316959821	wayne@shumatt.com	shumattwayne	Wayne Shumatt
12	Sylvia	+86 18312499884	sales6@shumatt.com		


Mob/Whatsapp: +86 13410541523 Tel: +8675523215133

Email: <u>ruby@shumatt.com</u> Website: <u>www.shumatt.com</u>

Shenzhen Shumatt Technology Co., Ltd

6. Copyright Statement

The copyright of any contents in "DLLA150P1298 Injector Nozzle Technical File" (including but not limited to parameters, data, text, charts, images, sounds or videos, etc.) provided in belong to Shenzhen Shumatt Technology Co., Ltd. Without the prior written permission of Shenzhen Shumatt Technology Co., Ltd., you are not allowed to modify any contents in "DLLA150P1298 Injector Nozzle Technical File" in any way. At the same time, any conditions to spread, re-post or display the contents in "DLLA150P1298 Injector Nozzle Technical File" should indicate that the cited article is from Shenzhen Shumatt Technology Co., Ltd., Any actions failure to follow above conditions to use "DLLA150P1298 Injector Nozzle Technical File" will violate the "Copyright Law of the People's Republic of China" and other laws and regulations that relevant international conventions.



Mob/Whatsapp: +86 13410541523 Tel: +8675523215133 Email: ruby@shumatt.com

© 2022 Shenzhen Shumatt Technology Co., Ltd

Website: www.shumatt.com